

# **Electronic Room Thermostat w/ LCD Display**

# **Description and Application**

The KMC CTE-5202 thermostat is a dual-setpoint, analog electronic controller with a digital LCD display for use in many new and replacement room temperature control applications. It provides two independent electronic PI (Proportional + Integral) control loops with heating and cooling setpoints. The thermostat drives two (adjustable span) 0–12 VDC analog outputs for control of external devices. The easy to understand LCD display and push buttons enable viewing of current temperature, changing of setpoints, and simple device configuration.

The thermostat is typically used with KMC CEP/CSP-4000 and CSP-5000 series of electronic pressure-independent VAV controllers, MEP-4002 proportional electronic actuators in pressure-dependent VAV applications, and VEB-43/46 series proportional control valves in baseboard and other heating/cooling applications. Application sequences may be selected for the following types of room and terminal unit control:

- Single-duct pressure-independent VAV terminals, with or without reheat and auxiliary minimum airflow (see Sequence 2 on page 3)
- Single-duct pressure-dependent VAV terminals with or without reheat (Sequence 1 for single setpoint or Sequence 2 for dual setpoint and/or aux. minimum)
- Single-duct fan-powered VAV terminals with or without reheat using REE-5xxx staging modules (Sequence 1)
- Dual-duct VAV applications with independent control of heating and cooling outputs (Sequence 3)
- Proportional heating and cooling applications, such as baseboard heating and chilled beams (Sequence 1 and 3)

Common application features for morning warmup, changeover, and unoccupied/night setback are enabled via an external temperature sensor and/or contact closure provided by a remote building automation system.

NOTE: For many examples of new and retrofit applications, see the CTE-5202 Applications Guide.







F©

 $C \in$ 



## Models

CTE-5202 Light almond CTE-5202W White

## **Features**

- Large LCD display for easy viewing (or can be blanked if desired) and configuration
- Display room temperature in either degrees Fahrenheit or Celsius
- Easy setpoint adjustment via front Up and Down buttons
- Heating and cooling setpoints with three selectable sequences
- ◆ Outputs configurable to conventional spans between 0 and 12 VDC
- Adjustable min./max./aux. limits (span), deadband, proportional band, integral, temperature offset, setback offset, and changeover
- External input for changeover sensor and setback contact
- ◆ Functionally replaces most Barber Colman TP-81xx, KMC CTE-1x0x/CTE-50xx/CTE-51xx, and other room thermostats with a more contemporary version that includes an LCD display and configurable sequences and limits (see *Cross-References on page 4*)

**Specifications** 

**Supply Voltage** 24 VAC (+20/–15%), Class 2, or

14 to 35 VDC (for full output; @ 9.1 VDC thermostat is fully functional except that AO1 and AO2 max. output voltage is reduced to about 5.3 VDC)

**Supply Power** 1 VA (VAC) or 0.5 W (VDC)

**Temperature Sensor** 10K ohm Type II thermistor

with  $\pm 0.36^{\circ}$  F ( $\pm 0.2^{\circ}$  C) accuracy

Ext. Input (AI1) Analog Input (10K ohm pull-

up resistor for Type III thermistor as optional changeover sensor—or a contact to initiate

setback)

Outputs (AO1/AO2) (Adjustable span) 0 to 12 VDC

(10K ohm max. load)

Output Limits/Span Minimum, maximum, and

auxiliary limits adjustable 0 to 12 VDC (defaults min. = 0,

max. = 12, aux. = 0

**Setpoint Range** 55 to 85° F (13 to 30° C), with

default 74° (for cooling or 70°

for heating)

**Changeover** Adjustable from 55 to 85° F,

with 77° F default

Deadband Minimum setpoint differential

adjustable 1 to  $10^{\circ}$  F (0.5 to 5.5° C), with default of  $2^{\circ}$  F

**Proportional Band** Adjustable from 1 to 10° F (0.5

to 5.5° C), with 2° F default

**Integral Time** 0 to 60 minutes; default setting

is 30; 0 = cancel integral action

Offsets Room temperature offset

(adjustable ±5° F) and standby setback offset (adjustable 1 to 10° F, default 2° F, does not apply to morning warm-up)

**Display** Multifunctional LCD, 1.88 x

1.25 inches (48 x 32 mm) with temperature continuously updated (can be blanked); heat/cool icons and other information displayed when relevant

**Connector Type** Wire clamp terminals, 16 to 26

**AWG** 

Weight 4.2 ounces (119 grams), in-

cluding backplate

Material Light almond or white flame-

resistant plastic

**Mounting** Thermostat secured to back-

plate by two concealed screws; backplate mounts to vertical 2 x 4 inch standard handy box; mounts to most other boxes with an HMO-1161 wall plate

**Approvals** UL 873 Temperature Indicating

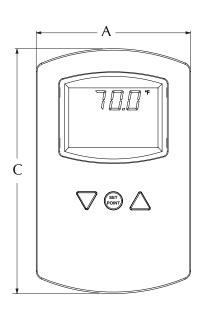
and Regulating Equipment; FCC Class B, Part 15, Subpart B and complies with Canadian ICES-003 Class B; SASO PCP Registration KSA R-103263;

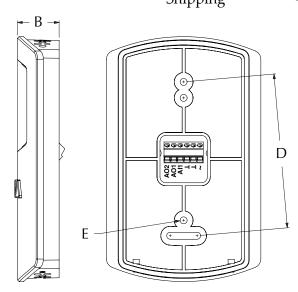
CE compliant

**Environmental Limits** 

Operating 32 to 140° F (0 to 49° C)

Humidity 0 to 95% RH, non-condensing Shipping –40 to 160° F (–40 to 71° C)

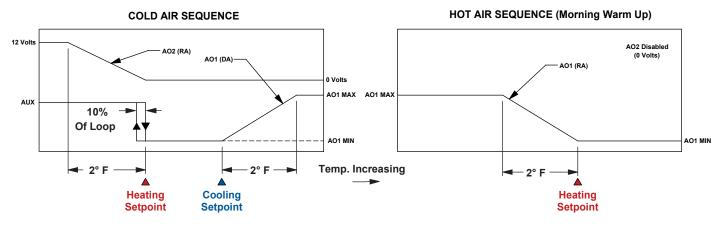




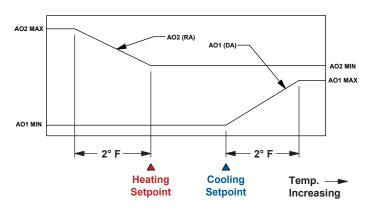
A	3.25 in.	83 mm
В	0.88 in.	22 mm
C	5.16 in.	116 mm
D	3.25 in.	83 mm
E	0.15 in. dia.	3.81 mm dia.

# COLD AIR SEQUENCE (Morning Warm Up) 12 Volts AO2 (DA) 0-12 Volts AO1 MIN AO2 (DA) 0-12 Volts AO1 MIN Temp. Increasing

SEQUENCE 1: Single Duct Cooling, Fan Box (with REE-5002 or REE-5017)



**SEQUENCE 2: Single Duct Cooling with Reheat and Auxiliary Flow** 



Setpoint

SEQUENCE 3: Independent Heating and Cooling Control (Dual Duct VAV, Baseboard, Single Zone AHU)

NOTE: **AO1** is typically used to control the **cooling** output (primary air damper or cooling valve), and **AO2** is used to control the **heating** output (VAV reheat or heating valve).

## **Hot/Cold Changeover**

For hot/cold changeover on Sequence 1 or 2, connect a changeover sensor to the AI1 input. The sensor should be a Type III thermistor (10K ohm @ 77° F), such as KMC **STE-140x** duct or **STE-1454/1455** strapon sensors. (An internal 10K ohm pullup resistor is provided on AI1.)

Setpoint

Leave sensor off for continuous cold air mode.

## **Unoccupied/Standby Setback**

Contact closure across AI1 and Common initiates the unoccupied/standby setback sequence, which causes the cooling setpoint to increase and the heating setpoint (where applicable) to decrease by the amount of the (selectable) setback offset. In Sequence 2 or 3, it would shift both the cooling setpoint and the heating setpoint. (This setback does not apply during the morning warm-up sequence.)

### Cross-References Accessories NOTE: For detailed information, including **CSP-4702** Diff. pressure sequences to select and sample VAV controller/ applications, see the CTE-5202 actuator Applications Guide. **HMO-1161** Wall plate, al-The CTE-5202 is a functional replacement and uplows mounting grade for the following thermostats: to horizontal 2 KMC (Nailor, Dynacon) CTE-100x and CTE-110x x 4", 4 x 4", or series other boxes, light almond KMC CTE-50xx (except CTE-5003/5013) series HMO-1161 in **HMO-1161W** KMC (Nailor, Dynacon) CTE-51xx series (except white for some features of the CTE-5102/5103/5105) Anemostat (East/West) 13-27, 13-28, 13-29, 13-33, **HPO-0044** Replacement 13-34, 13-35, 004100, 004643 cover hex ASC / Titus 10269601, 10269603, 10269604, screws 10269606, 10269607, 10269608, 10269609, 10269610, 10027401, 10027403, 10027411, **HPO-1161** Foam insulating 10027413, 10027415 gasket Barber Colman (Schneider Electric, TAC, Invensys) TP-8101, TP-8102, TP-8103, TP-8124, and MEP-4xx2 Proportional TP-8125 actuators Carnes 999-2662, 999-2663, 999-2664 Honeywell TB7980 (check application and speci-REE-50xx Electric relay modules, stagfications) ing and reheat Johnson Controls (various—check application and specifications) **STE-140**x Duct tempera-Kele RTC-2P (with one or less remote inputs ture (Type III)

check application and specifications)

 Metal Industries 01EC-2119, 01EC-2120, 01EC-2122, 01EC-2129, 01EC-2146, 01EC-9229

 Metalaire THM1004, THM1005, THM1101, THM1103, THM1105

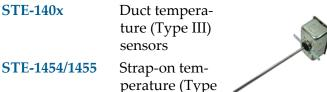
• Nailor B3-3001-191 (B3-191), B3-3001-186 (B3-186), B3-3001-015 (B3-015), H1-981

PEKO (various—check application and specifications)

 Price Industries 019726-001, 019810-001, 019814-001, 019816-001, 019822-001

Siemens (various—check application and specifications)

Viconics (various—check application and specifications)



VEB-4xxxxxxx Valves (with proportional

proportional actuators)

III) sensors



NOTE: For information about use of accessories, see the CTE-5202 Applications Guide.

## KMC Controls, Inc.

19476 Industrial Drive New Paris, IN 46553 574.831.5250

www.kmccontrols.com; info@kmccontrols.com